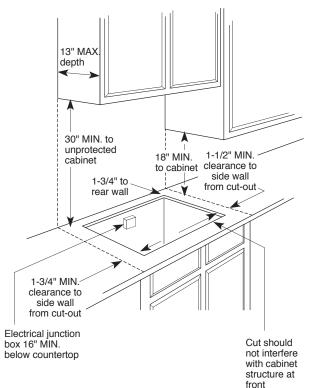


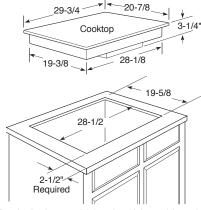
GE Appliances

JP340WJ/CJ/BJ – GE® 30" Built-In CleanDesign Electric Cooktop

Counter Installation (in inches)



Cooktop Dimensions (in inches)



*Depth of unit at conduit location (right rear) is 4-5/8"

KW Rating	
240V	6.4
208V	4.8
Breaker Size	
240V	30 Amps
208V	30 Amps

Note: If installing with a GE Profile[™] Telescopic Downdraft System, consult both cooktop and downdraft installation instructions packed with product before installing. Cooktop gas/electric supply may need to be re-routed to install downdraft.

Note: Consult cabinet and countertop manufacturer's specs for flush mount installation prior to install.

Installation Information: Requires a 5" free area between the bottom of the cooktop to any combustible material, i.e., shelving. Free area not required when installing wall oven underneath cooktop. Refer to installation instructions. Requires an 18" minimum from cooktop to adjacent overhead cabinets. Units are furnished with a 48" flexible armored cable.

Before installing consult installation instructions, packed with product, for current dimensional data. 36" Ribbon cooktops are approved for use over GE 30" Single Wall Ovens only. 30" Ribbon cooktops are approved for use over select GE 29" and GE 30" Single Wall Ovens. Refer to cooktop and wall oven installation instructions packed with product for current dimensional data.

Filler Trim Kit

When replacing an old GE 30" cooktop (with larger opening) with Models JP938/930/350/340, use the following one-piece trim kit to fill in the over-size hole. Available at additional cost.

JXTR31B (Black glass with black, white or bisque pattern)

Flush Mount Installation Kit

Accommodates both 30" and 36" installations. Not for use with stainless steel models. JXFLMBB (Black glass with black, white or bisque pattern)

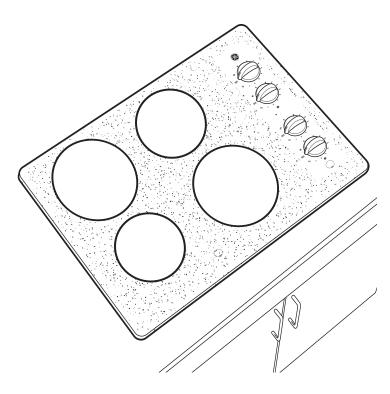


For answers to your Monogram,® GE Profile™ or GE® appliance questions, visit our website at GEAppliances.com or call GE Answer Center® service, 800.626.2000.



GE Appliances

JP340WJ/CJ/BJ – GE® 30" Built-In CleanDesign Electric Cooktop



Features and Benefits

- Ceramic glass cooktop A smooth cooktop surface makes cleaning quick and easy
- Ribbon heating elements Provide powerful heat beneath the smooth glass surface to ensure even heat and fast warm-up times
- Frameless design A smooth and seamless cooktop surface makes cleaning quick and easy
- Hot surface indicator lights —Illuminate when the cooking surface is active and hot, adding convenience and safe caution
- Model JP340WJWW White on white
- Model JP340CJCC Bisque on bisque
- Model JP340BJBB Black on black